

D31009

base number

1. To build a product code in our configurator select the specify button on the base model # product page

2. To build a manual product code on this datasheet choose from the options listed below in blue font and add the suffix to the base model #

GENERAL

| GENERAL |
|----------------------------|
| Series: Sestessa |
| Brand: Cini & Nils |
| Division: Design |
| Mounting Type: Suspension |
| Mounting Location: Ceiling |
| Subcategory: Pendant |
| |

| Cultinata manu Dandant | |
|-----------------------------------|--|
| Subcategory: Pendant | |
| PHYSICAL | |
| Shape: Round | |
| Diameter (mm): 500 | |
| Diameter (in): 19 11/16 | |
| Height (mm): 126 | |
| Height (in): 4 15/16 | |
| Max. Overall Height (mm): 2500 | |
| Max. Overall Height (in): 98 1/16 | |
| Light Distribution: Indirect | |
| Fixture Finish: WHI | |
| Fixture Material: Metal | |

ELECTRICAL

| Lamp Type: LED |
|---|
| Total Output Wattage (W): 52 |
| Dimming: Tri-Mode (Non-Dimming and Phase Dimming (120Vac only) and 0-10V Dimming) |
| Driver Included: Yes |
| Driver Location: Integrated |
| Driver Type: Constant Current - Universal |
| |

Driver Class: Class 2 Input Voltage (V): 120 - 277

Constant Current (MA): 700

. . . .


Number of LEDs: 2

Color Temperature (°K): 2800
Nominal Lumen (lm): 4800
CRI: >95 CRI
Lamp Life (hrs): 50000

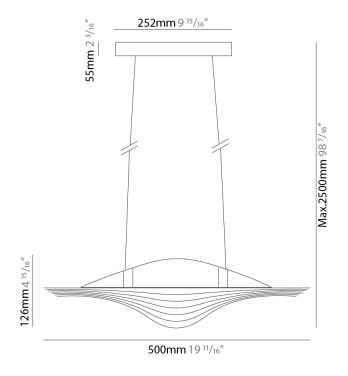
OPTICAL

RATINGS AND CERTIFICATIONS

Certified By: Certified for North American Standards
IP rating: IP20











D31009

PROJECT
TYPE
SPECIFIER
QUANTITY
DATE







D31011

base number

1.To build a product code in our configurator select the specify button on the base model # product page

2. To build a manual product code on this datasheet choose from the options listed below in blue font and add the suffix to the base model #

GENERAL

| Series: Sestessa | |
|----------------------------|--|
| Brand: Cini & Nils | |
| Division: Design | |
| Mounting Type: Suspension | |
| Mounting Location: Ceiling | |
| Subcategory: Pendant | |

PHYSICAL

| Shape: Round |
|---|
| Diameter (mm): 500 |
| Diameter (in): 19 11/16 |
| Height (mm): 126 |
| Height (in): 4 15/16 |
| Max. Overall Height (mm): 2500 |
| Max. Overall Height (in): 98 $\frac{7}{16}$ |
| Light Distribution: Indirect |
| Weight (kg): 5.9 |
| Weight (lbs): 13.0 |
| Fixture Finish: WHI |
| Fixture Material: Aluminum |
| Upon Request: Any specified colour |
| |


ELECTRICAL

| Constant Current (MA): 700 |
|--|
| LED |
| Number of LEDs: 2 |
| Color Temperature (°K): 2800 |
| Nominal Lumen (lm): 4800 |
| CRI: >95 CRI |
| Lamp Life (hrs): 50000 |
| Upon Request: 3000K / 3500K / 4000K for orders ≥ 5 |
| |

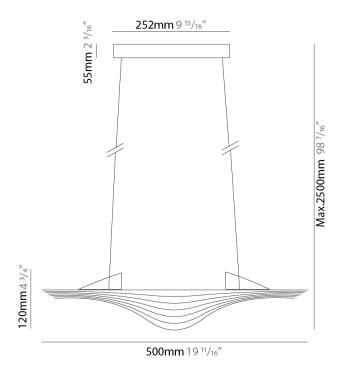
OPTICAL

RATINGS AND CERTIFICATIONS

| Certified By: Certified for North American Standards |
|--|
| IP rating: IP20 |











D31011

PROJECT
TYPE
SPECIFIER
QUANTITY
DATE







SESTESSA SURFACE

D32007

base number

1.To build a product code in our configurator select the specify button on the base model # product page

2. To build a manual product code on this datasheet choose from the options listed below in blue font and add the suffix to the base model #

GENERAL

| V-11-101- |
|----------------------------|
| Series: Sestessa |
| Brand: Cini & Nils |
| Division: Design |
| Mounting Type: Surface |
| Mounting Location: Ceiling |
| Subcategory: Ambient |
| |

PHYSICAL

| Shape: Round |
|------------------------------|
| Diameter (mm): 500 |
| Diameter (in): 19 11/16 |
| Height (mm): 150 |
| Height (in): 5 1/8 |
| Light Distribution: Indirect |
| Fixture Finish: WHI |
| Fixture Material: Aluminum |

ELECTRICAL

| ELECTRICAL |
|---|
| Lamp Type: LED |
| Total Output Wattage (W): 52 |
| Dimming: Tri-Mode (Non-Dimming and Phase Dimming (120Vac only) and 0-10V Dimming) |
| Driver Included: Yes |
| Driver Location: Integrated |
| Driver Type: Constant Current - Universal |
| Driver Class: Class 2 |
| Input Voltage (V): 120 - 277 |
| |

| LED |
|------------------------------|
| Number of LEDs: 2 |
| Color Temperature (°K): 2800 |
| Nominal Lumen (lm): 4800 |
| CRI: >95 CRI |
| Lamp Life (hrs): 50000 |
| |

OPTICAL

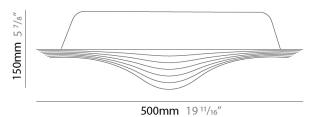
RATINGS AND CERTIFICATIONS

Constant Current (MA): 700

| Certified By: Certified for North American Standards | |
|--|--|
| IP rating: IP20 | |












SESTESSA SURFACE

D32007

| PROJECT | | |
|-----------|--|--|
| TYPE | | |
| SPECIFIER | | |
| QUANTITY | | |
| DATE | | |







SESTESSA

| PROJECT | | | |
|-----------|--|--|--|
| TYPE | | | |
| SPECIFIER | | | |
| QUANTITY | | | |
| DATE | | | |

| Fixture | FII | 1IC | r |
|---------|-----|-----|---|
| | | | |

| Wh | ite - | WH | I | | |
|----|-------|----|---|--|--|
| | | | | | |
| | | | | | |
| | | | | | |
| | | | | | |
| | | | | | |
| | | | | | |

Digital: Not all screens are calibrated the same, and therefore, colors will appear differently between screens. **Physical:** When texture is involved, there will be variations in color, character and tone within a product series and between product families.





SESTESSA

| PROJECT |
|-----------|
| TYPE |
| SPECIFIER |
| QUANTITY |
| DATE |
| |

LEGEND

| <u></u> | floor-mounted | ¥ | pivotable | * | special LED (upon request) RGB, RGBW, tunable, gold+, meat+, art+, fashion+ |
|---------------|--|----------|--|------------|--|
| 7 | wall and ceiling: recessed and surface mounted | C | rotating | 0 | warm dim / natural dimming LED |
| \uparrow | ceiling-mounted and wall-mounted | Œ | illuminate tilted | 0 | rechargeable battery powered |
| \rightarrow | wall-mounted | I | color of suspension cable | THESE | fixture with natural vivid LED (upon request) |
| Y | omni-directional light distribution | 1 | length of suspension cable | CRI | color rendering index |
| | direct light distribution | Δ | reflector degree selection | (K) | color temperature |
| | direct/indirect light distribution | s s | super spot | LM | lumen (luminous flux) |
| lacksquare | indirect light distribution | * | lens | ₩ | efficacy (lumens per watt) |
| | asymmetric light distribution | 8 | lens pack | UGR | Unified Glare Rating (UGR) range from 5-40 |
| Ā | aura light distribution | 0 | shine ring | * | marine grade (AISI 316 stainless steel) |
| R | round wall or ceiling cut-out | \odot | integrated shine ring with diffuser | 30 | walk on |
| Z) | square wall or ceiling cut-out | | free individual colors 01-29 | ② | drive on |
| 4 | the supplied jig specifies the cutout dimensions | Ċ | individual colors: 00 (free of charge), 01-25 (extra charge) | DSC | Dark Sky Compliance |
| □+ ,* | minimum distance (meters) lamp - object | ♦ | luminaire part to be colored (F1) | Ġ | Americans with Disabilities Act (less than 4" off the wall located between 27"-84" from floor) |
| $\hat{\pm}$ | recessed depth | | luminaire part to be colored (F2) | | lamp protected against explosion |
| 1 | ceiling thickness in mm | | luminaire part to be colored (F3) | | blown glass using traditional methods by master glass blower |
| 1 | ceiling thickness selection | | luminaire part to be colored (F4) | ♦ ® | acoustic material |
| | dimmable DP (phase), DV (0-10V), DD (dali), DS (step-dim) | • | luminaire part to be colored (F5) | | protection class l, protection insulation |
| C. | included or excluded LED driver/transformer/ control gear | • | color of 3-circuit adaptor | | protection class II, protection insulation |
| ४ | separately switchable | \odot | indirect diffuser | . . | ETL Certified to UL and CSA Standards |
| 9 | sensor | O | direct diffuser | c (Մ) սո | UL Certified to UL and CSA Standards |
| | remote control | 1 | ball-proof (upon request) | ® : | CSA Certified to UL and CSA Standards |
| J | available upon request | O | accessory | Z | Certified for North American Standards |

IP RATING

| IP20 | protected against ingress of solid bodies greater than 12.5mm (finger) |
|------|---|
| IP33 | protected against ingress of solid bodies greater than 2.5mm protected against sprays of water up to 60 degrees from the vertical (rain) |
| IP40 | protected against ingress of solid bodies greater than 1mm (wire) no protection against the ingress of moisture |
| IP43 | protected against ingress of solid bodies greater than 1mm (wire) protected against sprays of water up to 60 degrees from the vertical (rain) |
| IP44 | protected against ingress of solid bodies greater than 1mm (wire) protected against water splashed from all directions |
| IP54 | protected against limited ingress of dust (wet rooms/covered outdoor areas) protected against water splashed from all directions |
| IP65 | protected against ingress of dust protected against jets of water |
| IP66 | protected against ingress of dust protected against powerful jets of water or heavy seas |
| IP67 | protected against ingress of dust protected against immersion of water between 15cm - 1m for 30 minutes |
| IP68 | protected against ingress of dust protected against immersion of water under pressure for long periods |

IK RATING

above the surface)

| IK02 | protected against 0.2 joules impact (equivalent to 0.25kg mass dropped from 80mm above the surface) |
|------|---|
| ІКОЗ | protected against 0.35 joules impact (equivalent to 0.25kg mass dropped from 140mm above the surface) |
| IK04 | protected against 0.5 joules impact (equivalent to 0.25kg mass dropped from 200mm above the surface) |
| IK05 | protected against 0.7 joules impact (equivalent to 0.25kg mass dropped from 280mm above the surface) |
| IK06 | protected against 1 joules impact (equivalent to 0.25kg mass dropped from 400mm above the surface) |
| IK07 | protected against 2 joules impact (equivalent to 0.5kg mass dropped from 400mm above the surface) |
| IK08 | protected against 5 joules impact (equivalent to 1.7kg mass dropped from 300mm above the surface) |
| IK09 | protected against 10 joules impact (equivalent to 5.0kg mass dropped from 200mm above the surface) |

protected against 20 joules impact (equivalent to 5.0kg mass dropped from 400mm above the surface)

protected against 0.14 joules impact (equivalent to 0.25kg mass dropped from 56mm